Accurate Fuel Consumption Metering on Vessels

Nautisch Technischer Inspektorenkreis 04.04.2017 in Hamburg





Marine Fuel consumption

Our structure



Klaus Endress, President of the Supervisory Board of the Endress+Hauser Group



The shareholder family

- Business in sole ownership of the Endress family since 1975
- Founded in 1953 by Georg H Endress and Ludwig Hauser
- A charter settles the relationship between family and company

Our offering

We provide sensors, instruments, components and systems for tasks in the field of

- Level measurement
- Flow measurement
- Pressure measurement
- Temperature measurement
- Analytics and sampling
- Data management
- Device communication and integration



Our offering

Our range of services increase availability of our customers' plants and improve process and product quality

- Commissioning
- Operation
- Maintenance
- Calibration
- Repair




Our structure



- Holding company in Reinach, Switzerland
- 26 production facilities in 12 countries
- Sales centers and representatives in more than 125 countries
- Regional sales support centers

Our figures 2015

- Net sales of 2.1 billion euros...a strong partner
- 12,952 employees worldwide ...a reliable employer
- Net income of 165 million euros ...economically successful
- Equity ratio of 73% ...solidly financed
- Investments of 166 million euros
 ...future-oriented
- 6,500 patents and patent applications
 ...innovative and creative



Marine Fuel Solutions

Accurate and long-term reliable Fuel Consumption Metering





Why fuel consumption metering?

The need of todays Fuel Metering Systems are driven by:

- Rising fuel prices
- Rising environmental requirements
- Rising demand of efficiency improvements
- CO2 footprint

Consequently the Fuel Metering System has to detect precisely

- How much fuel is actual consumed
- How much fuel was used in the past

Why fuel consumption metering?

- To fulfill the different regulations:
- EEDI (Energy Efficiency Design Index) CO2 Emission pro Transport Work IMO regulation
- EEOI (Energy Efficiency Operational Indicator) Fuel Efficiency Monitoring optional, possible reduction of harbor costs
- SEEMP (Ship Energy Efficiency Management Plan) IMO Regulation – conteniously improvment is mandatory

Support Center Marine / Offshore

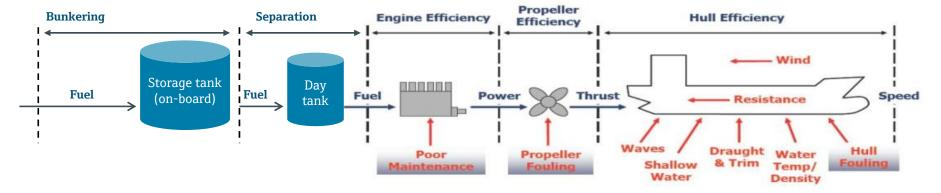
MRV (Monitor Report Verify) - EU regulation

Slide 9

Bunker and Fuel Consumption Metering on vessels

- Bunker Metering
 - How much will be purchased and paid? How much came onboard?
 - Saving potential: up to 3% due to inaccurate sounding and calculation on barges as well as the supply of aerated fuels

- Fuel Consumption Metering
 - How much is consumed onboard by different consumers?
 - Saving potential: up to several % due to efficiency improvments for engine operation and hull performance



Today - Difficulties in Fuel Consumption Metering

- Bunkering in mass (mT) but consumption metered in volume (ltr)
- Manual data collection and manual calculation to mass
- All shipyards use simple mechanical meters
 - for them the flow meter is a "piece of pipe"
 - The fuel meters are not placed and installed for high accuracy
- High drift in accuracy through wear
 - Abrasive wear through CAT fines and dirt \rightarrow strainer required
 - High flow pulsation will increase the wear \rightarrow pulsation damper required
 - Corrosion through low quality fuels
- With the same meter we have to measure different fuels
- Different type of fuel concepts means added errors of flow meters (volumetric)

Optimization potentials – Simple rules

- Optimization of fuel consumption → monitor all parameters which have an impact on fuel consumption and make them transparent
- Transparent monitoring → all fuel related parameters have to be measured
- Measurement → most accurate sensors must be used
 - Direct mass metering

04/04/2017

- In differential metering high-accuracy meter (0.1%)
- Check quality parameters like density

Today - Typical fuel consumption meter installation

Support Center Marine / Offshore

- For this type of installation a bypass is always required
- In some case a blocking of the flowmeter causes a black out of the engine
- By using Corriolis Massmeters no Filter and Bypass is required



Today – Typical shipyard installations

Volumetric flow meters







Life time of bearings are dependent of speed and temperature

High wear of vanes/inner parts

- Break often
- High inaccuracy after a while

280 mesh strainers required

- Much higher pressure loss
- cleaning intervals!

No temperature compensation

 Easy errors of up to 2% only on the thermal expansion factor

Expensive signal conversion

- Pulse multiplier
- Pulse to 4-20mA converter

Promass 100 = Full Performance on smallest footprint



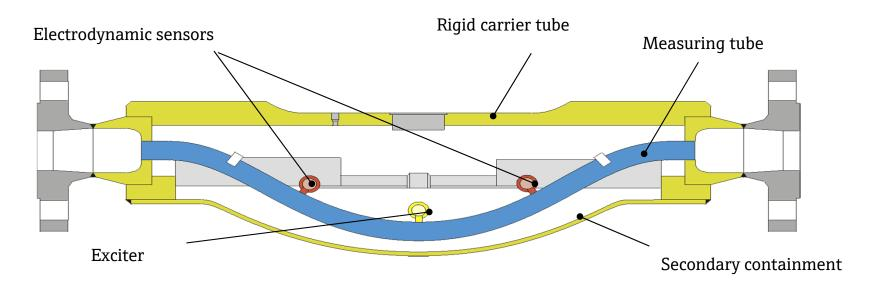
Benefits

- Ultra compact design
 - Easy skids integration with IP69K rating
- Full functionality and performance
 - Multi variable / Advanced feature packages / Diagnostics
- Seamless system integration
 - Reduced complexity

Housing	Coated aluminum, stainless steel, stainless steel ultra-compact
Size	(Aluminum housing) 135 mm × 140 mm, (stainless steel ultra compact) 110 mm × 140mm
Accuracy	Massflow 0.1% (0.05% PremiumCal)
Outputs/System integration	Modbus RS485, EtherNet/IP, 4 to 20 mA HART, pulse/freq./stat., PROFIBUS DP
Display	No display (commissioning via web server or digital bus)
Hazardous area approvals	Zone 2; Cl. 1 Div. 2 / Zone 1; Cl. 1 Div. 1 (Modbus only)

Endress + Hauser 🔠

PROMASS features....sensor design



The rigid carrier tube withstands all loads in a piping system, allowing for true "Fit and Forget".

No extra measures like pipe line support needed.

No restrictions on pipe mismatch.

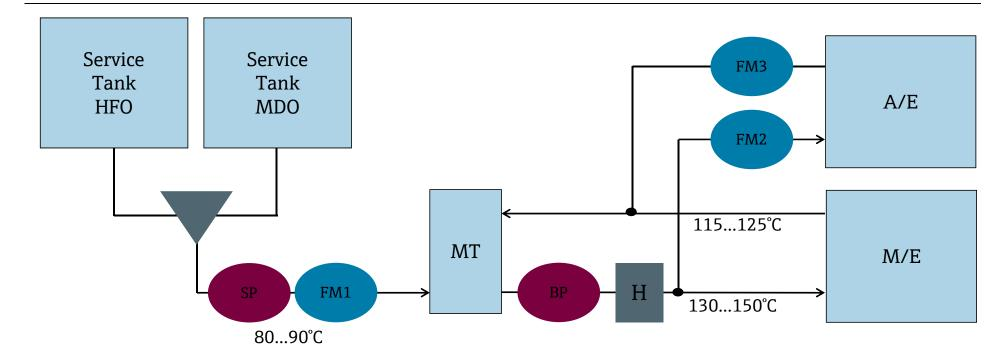
04/04/2017

Endress + Hauser (31)

Conclusion - PROMASS offers...

- Direct mass measurement
- Density measurement
- Two totalizers one for HFO, one for MDO/MGO
- between 3...5 times higher accuracy than volume meters
- No wear guarantees long-term stability
- Diagnostic features show drift and re-calibration
- Insensitive to pulsation/vibration
- No strainer or filter required
- No PRV in by-pass required
- Open interfaces for seamless ship monitoring integration

Shipyard installations – typical system



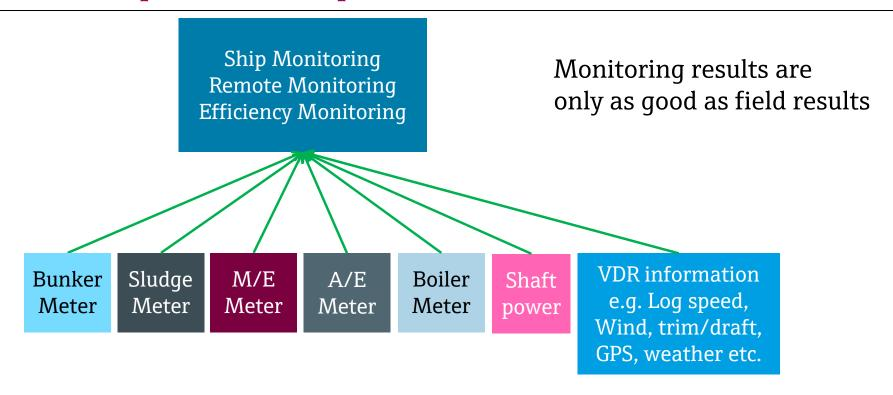
M/E = FM1 - (FM2-FM3)

A/E = FM2-FM3

04/04/2017

Endress + Hauser 🔣

Optimization potentials – Simple rules

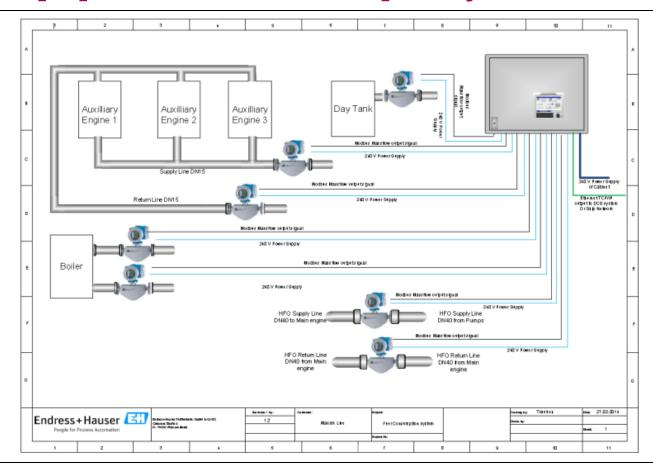


Endress + Hauser [31]

Optimization rules

- Parameters need to be monitored in a transparent way
- Monitoring is only possible with measurement of optimization parameters
- 3. Measurement must be must accurate and long-term stable
- Bring most important values in comparison to another quality parameter to define KPIs

E+H proposal of the Fuel consumption System



Flowmeter installation for Fuel consumption metering Promass F 100



Boiler Inlet



Supply line



Drain Flow meter

Endress+Hauser 🖾

Promass F 100 for Consumption







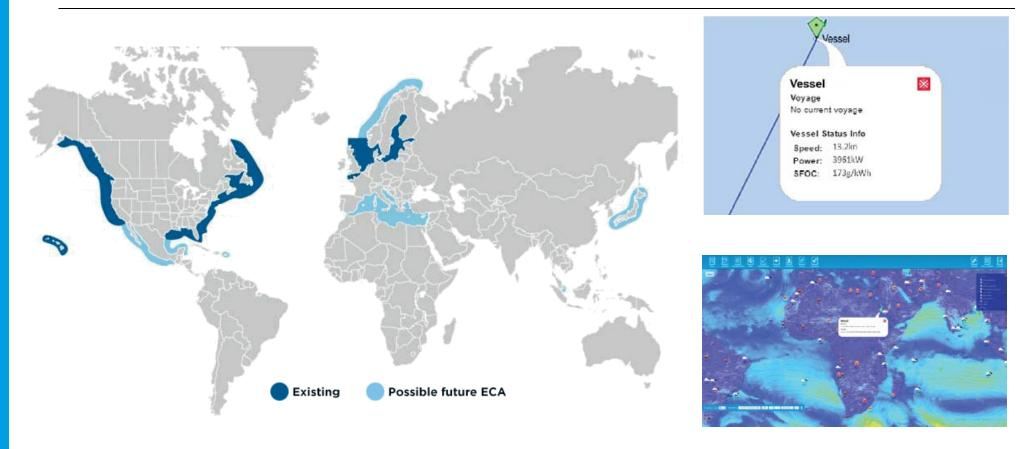




Endress + Hauser 🔠

Slide 29

New marine regulation – SECA zones



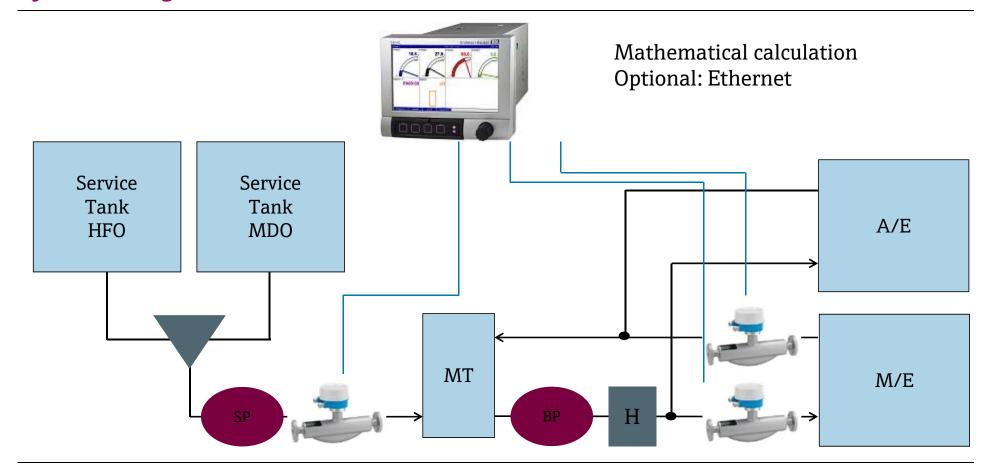
Endress+Hauser 🖾

New marine regulations – Change in fuel system

- Vessel must operate with low sulphur fuel
 - LSFO has very low viscosity and must be cooled
- Change-over from HFO to LSFO is very critical
 - Today very often manually
 - M/E can only take a certain temperature change per minute
- As LSFO is much more expensive a mixing will be used more and more
 - So called Diesel Switch will be used
 - On high sea 100% HFO , in California 100% LSFO, rest mix
- New buildings will adopt immediately
- Existing vessels have to be converted


Slide 30

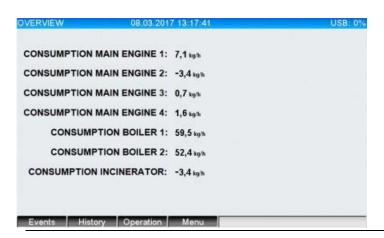
System integration – Stand-alone solution

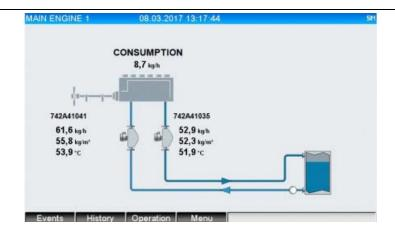


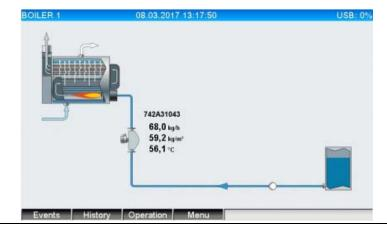
Endress+Hauser 🔣

System integration – Stand-alone solution









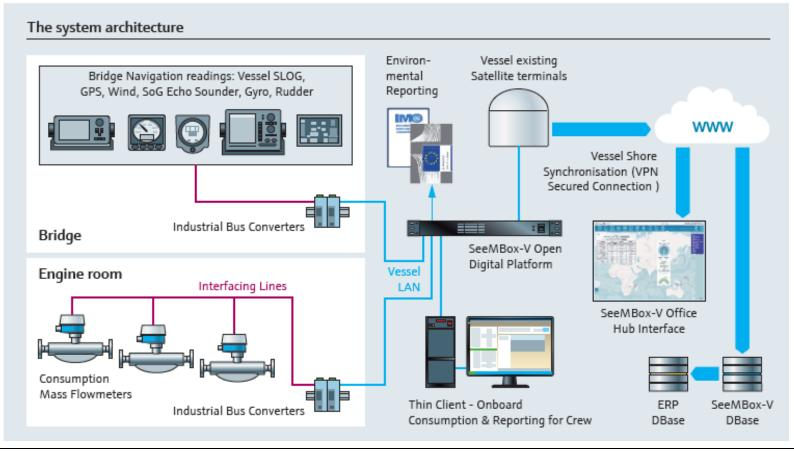
Endress + Hauser 🔣

Slide 32

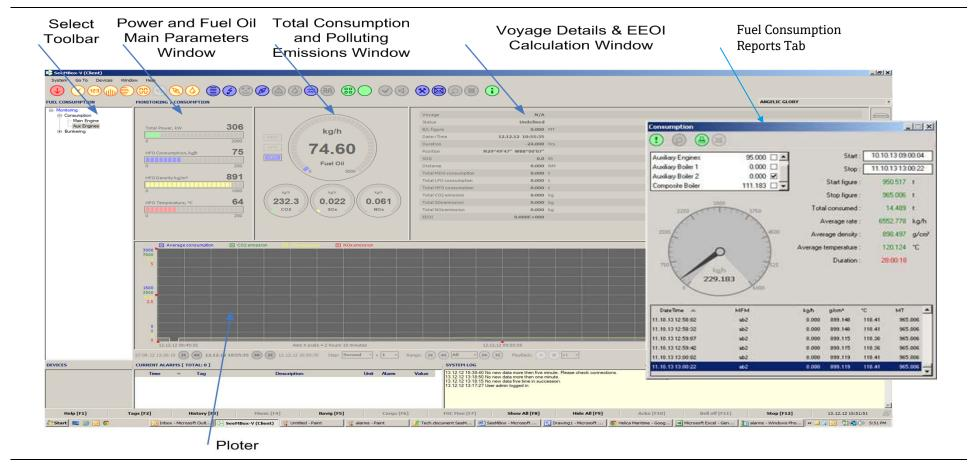
04/04/2017

Support Center Marine / Offshore

System integration – Remote Monitoring System



Office view



Ship efficiency and performance System

- The Endress+Hauser Ship efficiency and performance Sytem provides the advantage of digital **Transformation**
- The consumption readings are combined with other automated readings (e.g. speed, position) and distance) and the crew's manual entries on the monitored events (sailing, berthing, loading etc.)
- The system automatically produces the required MRV reports at the end of each period.
- The data is automatically transferred to the shore Head Office, thus allowing constant monitoring as well as analytical records on vessel's consumption and efficiency KPIs as required by the regulations.
- Automatic validation at entry minimizes human error mistakes and provides seamless and accurate reporting.

The solution is designed to accommodate any new forthcoming regulation that is bound to the fuel consumption such as the one expected from IMO.

Endress + Hauser 4

Thank you very much for your attention



Slide 36

04/04/2017

Support Center Marine / Offshore

